## Creation of macroscopic superposition states from arrays of Bose–Einstein condensates

## J A Dunningham<sup>1</sup>, K Burnett<sup>2</sup>, R Roth<sup>3</sup> and W D Phillips<sup>4</sup>

- <sup>1</sup> School of Physics and Astronomy, University of Leeds, Leeds LS2 9JT, UK
- <sup>2</sup> Clarendon Laboratory, Department of Physics, University of Oxford, Oxford OX1 3PU, UK
- <sup>3</sup> Institut für Kernphysik, Technische Universität Darmstadt, 64289 Darmstadt, Germany
- <sup>4</sup> National Institute of Standards and Technology, Gaithersburg MD 20899, USA E-mail: j.a.dunningham@leeds.ac.uk

New Journal of Physics 8 (2006) 182 Received 31 May 2006 Published 8 September 2006 Online at http://www.njp.org/ doi:10.1088/1367-2630/8/9/182

**Abstract.** We consider how macroscopic quantum superpositions may be created from arrays of Bose–Einstein condensates. We study a system of three condensates in Fock states, all with the same number of atoms and show that this has the form of a highly entangled superposition of different quasi-momenta. We then show how, by partially releasing these condensates and detecting an interference pattern where they overlap, it is possible to create a macroscopic superposition of different relative phases for the remaining portions of the condensates. We discuss methods for confirming these superpositions.

Quantum mechanics allows objects to exist in a coherent superposition of different states. This does not depend on the size of the system and means that it should be possible to create superpositions of macroscopically distinct states. Schrödinger first put forward this idea in his well-known thought experiment entangling the fate of a cat with the state of a radioactively decaying nucleus [1]. In this system, the cat is in a superposition of being alive and dead depending on the state of the nucleus. This outcome is at odds with our classical perception of the physical world and has generated a great deal of discussion about whether macroscopic superposition states can be observed.

Under conditions that carefully avoid decoherence [2], it is possible to create superposition states in the laboratory. As time has gone on, these superpositions have been demonstrated in systems of increasing size including the spatial coordinates of a single atom [3], the quantum phase of optical coherent states [4], the position of fullerene molecules [5], and the current in a superconductor [6].

As we shall see, Bose–Einstein condensates are a promising starting point for creating and studying cat states since they consist of a large number of particles all in the same quantum state and are sufficiently cold to enable quantum phase transitions. They can be considered to be analogous to lasers, which are useful for creating non-classical states of light. There have been a number of theoretical proposals for how macroscopic superpositions of condensates may be achieved [7]. In this paper, we focus on a system of condensates transferred to an optical lattice [8, 9]. Although some authors reserve the term 'cat state' for a macroscopic superposition entangled with a microscopic state in the sense of Schrödinger's original thought experiment, we will use the term more generally in this paper to mean any superposition of macroscopically distinct states.

As our starting point, we consider states where each site in the lattice has precisely the same number of atoms. We begin by showing that this state can be considered to be cat-like when viewed in quasi-momentum space. We then show how, by measuring interference patterns between overlapping clouds of this state, it is possible to create macroscopic superpositions of different relative phases between the condensates. The initial state may be created by a Mott insulator transition and it is helpful to begin by reviewing this transition for atomic condensates.

An array of condensates<sup>5</sup> can be created by applying, to a single trapped condensate, an optical lattice in the form of a standing wave. If this is done adiabatically in the sense that we remain in the ground state, the system can be described by the Bose–Hubbard Hamiltonian [10],

$$H = -J\sum_{\langle i,j\rangle} a_i^{\dagger} a_j + \frac{U}{2} \sum_i a_i^{\dagger} a_i^{\dagger} a_i a_i, \tag{1}$$

where  $a_i$  is the annihilation operator for an atom at site i and, in the first term, the summation is taken over nearest neighbours. The strength of the tunnelling between sites, J, can be adjusted in experiments by changing the intensity of the standing wave, thus altering the potential barrier between sites. The interaction strength between atoms, U, is at best only weakly dependent on the potential, but can be controlled by using Feshbach resonances. As U/J is increased, the atom number fluctuations at each site are progressively reduced [10] as has been experimentally demonstrated [8]. For sufficiently large values of U/J, a quantum phase transition to the Mott insulator state has been predicted [10] and observed [9]. In the limit  $U/J \rightarrow \infty$ , each site has precisely the same number of atoms assuming commensurability, i.e. the ratio of atoms to sites is an integer.

We shall take this perfectly-squeezed n-tuple Fock state, where n is the number of sites, as our starting point. The simplest system required for our scheme is n=3 and we shall consider this case in detail. Three-well arrays of condensates have already been demonstrated in the laboratory [11]. Later in the paper, we will consider n=4 and comment on the applicability of our results to larger arrays of condensates. For n=3, we label the atom annihilation operators

<sup>&</sup>lt;sup>5</sup> We will use the term 'condensate' throughout this paper to refer to atoms in the ground state of the trapping potential even though this may sometimes refer to only one or two atoms.

for each condensate a, b, and c, respectively and take each condensate to initially have N atoms. The state of the system can then be written in the atom number basis as,

$$|\psi\rangle = |N, N, N\rangle_{abc}.\tag{2}$$

This is an idealized version of the state created in Mott transition experiments and we will consider below the effect of deviations from this due to imperfect squeezing.

To begin with, we would like to consider the form of this state (2) when it is transformed to a quasi-momentum basis, i.e. a complete basis of states that have equal weightings of a, b, and c and a linearly varying phase across them. The annihilation operators,  $\{\alpha_{\xi}, \beta_{\xi}, \gamma_{\xi}\}$ , corresponding to a general orthonormal quasi-momentum basis for three lattice sites are

$$\alpha_{\xi} \equiv \frac{1}{\sqrt{3}} (a + e^{-i\xi}b + e^{-i2\xi}c),$$
(3)

$$\beta_{\xi} \equiv \frac{1}{\sqrt{3}} (a + e^{-i(\xi - 2\pi/3)}b + e^{-i(2\xi - 4\pi/3)}c), \tag{4}$$

$$\gamma_{\xi} \equiv \frac{1}{\sqrt{3}} (a + e^{-i(\xi + 2\pi/3)}b + e^{-i(2\xi + 4\pi/3)}c), \tag{5}$$

where the angle  $\xi$  can take any value. This basis also corresponds to the outputs from six-port beam splitters ('tritters') if a, b, and c are the inputs [12]. These have been experimentally realized for photons [13].

In this new basis, the initial state  $|\psi\rangle$  is given by,

$$|\psi\rangle = \frac{1}{\sqrt{N!^3}} (a^{\dagger}b^{\dagger}c^{\dagger})^N |0\rangle_{abc} = \frac{1}{\sqrt{(3^N N!)^3}} \left[ \alpha_{\xi}^{\dagger 3} + \beta_{\xi}^{\dagger 3} + \gamma_{\xi}^{\dagger 3} - 3\alpha_{\xi}^{\dagger}\beta_{\xi}^{\dagger}\gamma_{\xi}^{\dagger} \right]^N |0\rangle_{\alpha\beta\gamma}, \tag{6}$$

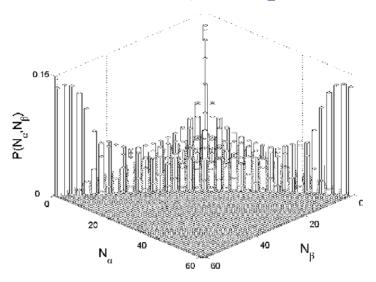
where  $|0\rangle_{abc}$  and  $|0\rangle_{\alpha\beta\gamma}$  denote the vacuum states in the two bases. The state (6) can be written in the form

$$|\psi\rangle = \sum_{m=0}^{3N} \sum_{n=0}^{3N-m} f(m,n)|m,n,3N-m-n\rangle_{\alpha\beta\gamma},$$
 (7)

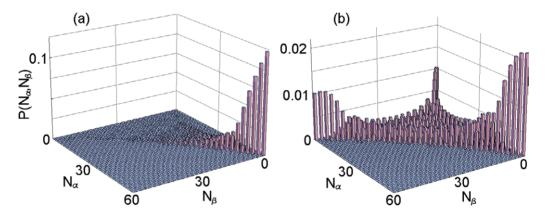
where f(m, n) are the coefficients found by operating on the vacuum state in (6). The probability of finding  $N_{\alpha}$  atoms in mode  $\alpha$ ,  $N_{\beta}$  atoms in mode  $\beta$  and hence  $3N - N_{\alpha} - N_{\beta}$  atoms in mode  $\gamma$ , is then

$$P(N_{\alpha}, N_{\beta}) = |f(N_{\alpha}, N_{\beta})|^{2}. \tag{8}$$

This probability distribution is plotted in figure 1 for 3N = 60 and is independent of the value of  $\xi$  chosen in the mode decomposition. This state is analogous to that formed by passing Fock state pairs through a 50:50 beam splitter [14]. It could be considered to have a 'Schrödinger cat-like' form in that the atoms tend to cluster around the corners, which correspond to all the atoms having the same quasi-momentum. A 'true cat' in the sense that we use in this paper would



**Figure 1.** The probability distribution given by (8) for the number of atoms in the quasi-momentum modes  $\alpha$  and  $\beta$  for a state of the form  $|\psi\rangle = |N, N, N\rangle_{abc}$  where 3N = 60.



**Figure 2.** Probability distribution (8) for the ground state of the Bose–Hubbard Hamiltonian with three sites and 60 particles for (a) U/J = 50 and (b) U/J = 500.

consist of a coherent superposition of all the atoms being in  $\alpha$  and all in  $\beta$  and all in  $\gamma$ . In the other extreme, if our state was  $|\psi\rangle = |N,0,0\rangle_{abc}$ , this would give  $|\psi\rangle \propto (\alpha_{\xi}^{\dagger} + \beta_{\xi}^{\dagger} + \gamma_{\xi}^{\dagger})^{N}|0,0,0\rangle_{\alpha\beta\gamma}$  in the quasi-momentum basis, i.e. it would be a microscopic superposition of different quasi-momenta. The state given by (6) and depicted in figure 1 falls between these two extremes and we will call it a three-cornered 'hat state'.

So far we have studied only the pure number states that emerge in the limit of strong repulsive interactions and weak tunnelling. It is interesting to consider the effect of varying the interaction strength. By analysing the ground state that results from numerically diagonalizing the Bose–Hubbard Hamiltonian (1), we can investigate how the distinct hat state structure evolves as a function of U/J.

Figure 2(a) shows the probability distribution (8) for the ground state of the Bose–Hubbard Hamiltonian with U/J = 50. The interactions lead to a depletion of the condensate mode  $\alpha_{\varepsilon}$ ,

i.e. the ground state contains admixtures of states with a few particles in modes  $\beta_{\xi}$  and  $\gamma_{\xi}$ . If the ground state were a single pure condensate, as for U/J=0, figure 2 would show a single peak at  $(N_{\alpha}, N_{\beta})=(60,0)$ . As one approaches the *n*-tuple Fock state regime, the distinct structure of figure 1 starts to emerge. For U/J=500, for example, the superposition of macroscopically occupied modes becomes clear (see figure 2(b)). The symmetric three-cornered hat structure emerges only for the triple Fock state, which is to say in the limit of highly number squeezed systems.

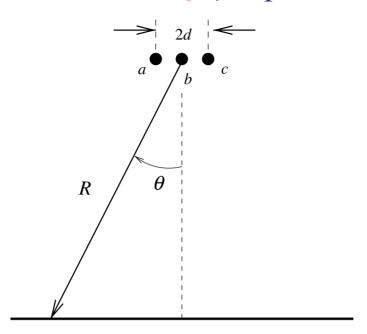
States very close to our n-tuple Fock states have been experimentally created in large lattices [9] and it would be interesting to see how they could be used. They may be well-suited to high precision measurement schemes in analogy with their two-site counterparts [14, 15]. In order to optimize proposed measurement schemes, we would like to start with a system with a large number of atoms in each lattice site since the phase resolution scales as  $1/(d\sqrt{n})$ , where n is the number of sites and d is the number of particles per site [16]. It is difficult to achieve the Mott transition in this regime [17]. One possibility may be to first perform the Mott transition in three dimensions with only a small number of atoms per site. The confining potential in two orthogonal directions could then be lowered sufficiently slowly that the system remains in the ground state of the evolving Hamiltonian. This would leave us with a one-dimensional array of condensates with the same (large) number of atoms in each site if the lattice had a cubic symmetry. The influence of different symmetries is an interesting question that would need to be addressed in any experimental implementation of this scheme.

We have seen how a cat-like state emerges in the quasi-momentum basis as the ratio U/J is increased. Now we would like to turn our attention to how a 'true' cat state can be created from this resource. For simplicity, we will consider only the case that we begin with a perfectly squeezed state. We shall show that, by partially releasing a triple Fock state (2) and detecting an interference pattern between the expanding atomic clouds, a cat state can be created in the relative phase of the remaining condensates. This is an extension of work that showed that a single relative phase is created between a pair of condensates when atoms are detected where they overlap [18]–[20]. The system we consider consists of three trapped condensates each initially containing N atoms and spaced from each other by a distance, d. At time t = 0, the interactions are switched off and the condensates are partially released from the trapping potential and allowed to expand and overlap. This release could be achieved, for example, by coherently transferring part of the population to an untrapped state. The overlapping atoms interfere and are detected at a distance R from the lattice (see figure 3).

The annihilation operator,  $\Omega$ , that corresponds to detecting an atom at angle  $\theta$  and distance  $R \gg d$  at time t > 0 is,

$$\Omega = \frac{1}{\sqrt{3}} (a e^{-iE_a t/\hbar} + b e^{-iE_b t/\hbar} + c e^{-iE_c t/\hbar}), \tag{9}$$

where  $E_a$ ,  $E_b$  and  $E_c$  are respectively the energies required for atoms from a, b, and c to have the correct speed to reach the screen at  $\theta$  in time t. These kinetic energies,  $E_j$ , correspond to de Broglie wavelengths,  $\lambda_j$ , and can be rewritten as,  $E_j = mR_j^2/(2t^2)$  for  $j \in \{a, b, c\}$ , where  $R_a$ ,  $R_b$ , and  $R_c$  are the distances travelled by an atom from a, b, and c to the point of detection and m is the mass of an atom. For angles such that  $\sin \theta \gg d/R$  and  $1/\sin \theta \gg d/R$ , we can write  $(R_a, R_b, R_c) = (R - d \sin \theta, R, R + d \sin \theta)$ . However, we need to ensure that we detect atoms at sufficiently small angles to correspond to the scale of variation for the interference fringes,



**Figure 3.** General scheme for generating cats in relative phase space by observing interference between three condensates. In the far field,  $\lambda R \gg d^2$ .

i.e.  $\sin \theta \sim \lambda/d$ , where  $\lambda$  is the typical de Broglie wavelength of the atoms. This gives us a condition for the geometry of the set-up,  $\lambda/d \gg d/R$ , i.e.  $\lambda R \gg d^2$ , which is the usual far-field condition guaranteeing that the size of the diffraction pattern is large compared with the source size. Substituting into (9), we obtain,

$$\Omega = \frac{1}{\sqrt{3}} (a + b e^{-i\eta \sin \theta} + c e^{-2i\eta \sin \theta}), \tag{10}$$

where  $\eta = mRd/\hbar t$  and we have ignored any overall phase. Since  $\eta$  depends on t, if many particles are detected as they arrive at a screen at various times, we get a range of values of  $\eta$  and the fringes will tend to wash out. To avoid this, we can take a 'snap-shot' of the spatial distribution of the overlapping clouds at a given time. The time we need to wait in order to satisfy the far-field condition is  $t \gg md^2/h$ .

For simplicity, we will consider that atoms are detected at small angles and so the replacement  $\sin \theta \approx \theta$  can be made in (10),

$$\Omega = \frac{1}{\sqrt{3}}(a+be^{-i\eta\theta}+ce^{-2i\eta\theta}). \tag{11}$$

The emergence of cat states can be understood in terms of the information that the measurement process yields. We first consider the case of initial coherent states with well-defined phases,<sup>6</sup>

$$|\psi\rangle = |\chi e^{i\phi_a}, \chi e^{i\phi_b}, \chi e^{i\phi_c}\rangle, \tag{12}$$

<sup>&</sup>lt;sup>6</sup> This approach also works when the total number of atoms in the system is fixed. We use a coherent state approach here to simplify the analysis.

where  $|\chi|^2 = N$ , i.e. the mean number of particles in each coherent state is N. For large N, the probability density of atoms that would be observed if we were to take a 'snap-shot' of the overlapping clouds at a time when most atoms satisfy the far-field condition, is

$$P(\theta, \eta) = \frac{1}{2\pi} (1 + \frac{2}{3} F(\eta) [\cos(\eta \theta - \phi_{ba}) + \cos(\eta \theta - \phi_{cb}) + \cos(2\eta \theta - \phi_{ba} - \phi_{cb})]), \tag{13}$$

where  $\phi_{ba} \equiv \phi_b - \phi_a$ ,  $\phi_{cb} \equiv \phi_c - \phi_b$ , and  $F(\eta)$  is the normalized probability distribution for  $\eta$ . We see that, independent of the form of  $F(\eta)$ , this interference pattern is identical under exchange of  $\phi_{ba}$  and  $\phi_{cb}$ . This means that the measurement of such an interference pattern does not unambiguously establish the phase between the remaining condensates. Thus, the initial triple Fock state, which is an equal superposition of all relative phases evolves, after partial detection, into a macroscopic superposition of two sets of relative phases. This is the principle behind the cat generation scheme. A similar calculation for four BECs, a, b, c, and d, shows that the distribution of particles detected is invariant under the exchange of the phases  $\phi_{ba}$  and  $\phi_{dc}$ . This phase ambiguity suggests that cat states may also be created by this technique for arrays with n = 4. It would be interesting to further investigate how cats emerge for n > 3. We shall now check the result for n = 3 by direct numerical calculation.

With the first detection of an atom at  $\theta$ , operator (11) acts on state (2) to give,

$$|\psi\rangle = \frac{1}{\sqrt{3}}(|N-1, N, N\rangle + e^{-i\eta\theta}|N, N-1, N\rangle + e^{-2i\eta\theta}|N, N, N-1\rangle).$$
 (14)

The probability distribution for the relative phases,  $\phi_{ba}$  and  $\phi_{cb}$ , of the remaining condensates is given by

$$P(\phi_{ba}, \phi_{cb}|\theta) = |\langle \phi_{ba}, \phi_{cb}|\psi\rangle|^2, \tag{15}$$

where  $|\phi_{ba}, \phi_{cb}\rangle$  is a three-mode generalization of the Pegg–Barnett relative phase state [21] of the form,

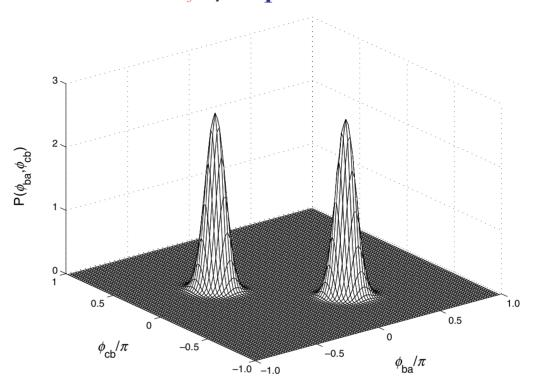
$$|\phi_{ba},\phi_{cb}\rangle = \sum_{p,q,r} e^{ip\chi} e^{iq(\chi+\phi_{ba})} e^{ir(\chi+\phi_{ba}+\phi_{cb})} |p,q,r\rangle, \tag{16}$$

 $|p, q, r\rangle$  represents a triple Fock state with p, q, and r atoms in modes a, b, and c respectively, and  $\chi$  can take any value. Substituting (14) and (16) into (15) we obtain,

$$P(\phi_{ba}, \phi_{cb}|\theta) = 1 + \frac{2}{3} [\cos(\eta\theta - \phi_{ba}) + \cos(\eta\theta - \phi_{cb}) + \cos(2\eta\theta - \phi_{ba} - \phi_{cb})]. \tag{17}$$

As predicted, this phase distribution is symmetric under exchange of  $\phi_{ba}$  and  $\phi_{cb}$ . If the distribution is peaked at  $(\phi_{ba}, \phi_{cb}) = (\Phi_1, \Phi_2)$ , it will also be peaked at the converse  $(\phi_{ba}, \phi_{cb}) = (\Phi_2, \Phi_1)$ . In other words, the state is a superposition of these two results and so a cat state begins to emerge. This symmetry property can be shown to hold for subsequent detections, however the combinatorials get complicated very quickly and so it is much easier to numerically simulate the detection process.

Our system for this simulation initially consists of three condensates each in a Fock state with 100 atoms. The condensates are partially released from the traps and detections are made on a screen in the far field. In our simulations, we take the detected atoms to have a range of values



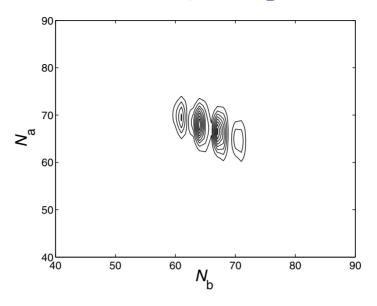
**Figure 4.** Example of the joint relative phase probability distribution for a system of three condensates (each initially in Fock states with 100 atoms) after 100 atoms have been detected in the far field.

of  $\eta$  given by the distribution,  $F(\eta)$ . The interference pattern observed on the screen has the form of (13) and so it is possible to determine the relative phases of the condensates. However, there is still an ambiguity as to which condensates the phases should be assigned. In figure 4, we have plotted an example of the results for the relative phase probability distribution,  $P(\phi_{ba}, \phi_{cb})$ , of the state after 100 atoms have been detected. As expected, the state of the remaining portions of the condensates has evolved into a Schrödinger cat in their relative phases. The state shown here is a superposition of  $\phi_{ba} \approx -0.4\pi$  and  $\phi_{cb} \approx 0.2\pi$  with the reverse,  $\phi_{ba} \approx 0.2\pi$  and  $\phi_{cb} \approx -0.4\pi$ . The positions of the peaks shown in figure 4 differ from run to run.

This demonstrates how it may be possible to create large Schrödinger cat states by simply measuring interference patterns from an array of *n*-tuple Fock state condensates. A particularly pleasing feature is that every trial successfully creates a cat state and that the interference pattern itself tells us what the two superposed phases are. This means that we always create a cat of a known form, but with unpredictable phases.

During this process, there is an interplay between the detections, which tend to create relative phases between the condensates, and interactions, which tend to wash the phases out. It has been shown that a balance is reached between these two effects [22] and so interactions between the atoms will not prevent cat states from forming. When detections are no longer made, the relative phases will undergo collapses and revivals [23]. The effect of the interactions could be reduced by making use of Feshbach resonances to tune the scattering length between atoms [24].

The next challenge is to devise methods for seeing these cats directly and confirming the coherence between the two parts. For the system considered here, this could be achieved simply



**Figure 5.** Contour plot of the number distribution of atoms in a and b corresponding to the state shown in figure 4.

by looking for interference fringes in number space. We can see this by considering a state of the form depicted in figure 4 for which  $(\phi_{ba}, \phi_{cb}) = (\Phi_1, \Phi_2)$  and the converse. After many detections, this state can approximately be written as,

$$|\psi\rangle = \frac{1}{\sqrt{2}} \sum_{p,q} C_{p,q} (e^{-ip\Phi_1} e^{i(2N-p-q)\Phi_2} + e^{i\delta} e^{-ip\Phi_2} e^{i(2N-p-q)\Phi_1}) |p,q,2N-p-q\rangle,$$
(18)

where  $C_{p,q}$  is the probability amplitude that there are p atoms in a and q in b. There are a total of 2N particles in the system since N were detected in creating the state. The additional phase  $\delta$  between the terms depends on the particular detections made and so, although it is random, it can be known for a particular experimental run. The probability distribution for the number of atoms in a and b is then given by,

$$P(N_a, N_b) = |\langle N_a, N_b, 2N - N_a - N_b | \psi \rangle|^2 = |C_{N_a, N_b}|^2 (1 + \cos[(2N - N_b)(\Phi_1 - \Phi_2) + \delta]).$$
(19)

This predicts fringes that vary with  $N_b$  but not with  $N_a$ . In figure 5, we have plotted the number distribution for the cat state depicted in figure 4 and resulting from the example simulation. This confirms that interference fringes of the form of (19) are present. In practice, this distribution would be obtained by an ensemble of measurements. We could create cat states similar to the one shown in figure 4 by making measurements in the far field and, whenever a particular pair of relative phases is obtained, we could then directly measure the number of atoms in the remaining condensates. Repeating this procedure would enable us to build up the number distribution in figure 5. No fringes are predicted for states that are not a superposition of different phases and so an experimental observation of interference would provide strong evidence that a Schrödinger cat state had been created.

## **Acknowledgments**

This work was financially supported by the UK EPSRC Advanced Fellowship GR/S99297/01, the Royal Society and Wolfson Foundation, NIST, ONR, and ARDA.

© US Govt

## References

- [1] Schrödinger E 1935 Die Naturwissenschaften 23 807
- [2] Zurek W H 1991 Phys. Today 44 36
- [3] Monroe C et al 1996 Science 272 1131
- [4] Brune M et al 1996 Phys. Rev. Lett. 77 4887
- [5] Arndt M et al 1999 Nature 401 680
- [6] Friedman J R et al 2000 Nature 406 43
- [7] Cirac J I et al 1998 Phys. Rev. A 57 1208
   Gordon D and Savage C M 1999 Phys. Rev. A 59 4623
   Ruostekoski J et al 1998 Phys. Rev. A 57 511
   Dunningham J A and Burnett K 2001 J. Mod. Opt. 48 1837
- [8] Orzel C et al 2001 Science 291 2386
- [9] Greiner M et al 2002 Nature 415 39
- [10] Jaksch D et al 1998 Phys. Rev. Lett. 81 3108
- [11] Boyer V et al 2006 Phys. Rev. A 73 031402(R)
- [12] Walker N G 1987 J. Mod. Opt. 34 15
  Noh J W, Fougères A and Mandel L 1991 Phys. Rev. Lett. 67 1426
- [13] Mattle K et al 1995 Appl. Phys. B 60 S111
- [14] Holland M J and Burnett K 1993 Phys. Rev. Lett. 71 1355
- [15] Dunningham J A, Burnett K and Barnett S M 2002 Phys. Rev. Lett. 89 150401
- [16] Vourdas A and Dunningham J A 2005 Phys. Rev. A 71 013809
- [17] Fisher M et al 1989 Phys. Rev. B 40 546
- [18] Javanainen J and Yoo S M 1996 Phys. Rev. Lett. 76 161
- [19] Naraschewski M et al 1996 Phys. Rev. A 54 2185
- [20] Castin Y and Dalibard J 1997 Phys. Rev. A 55 4330
- [21] Barnett S M and Pegg D T 1990 Phys. Rev. A 42 6713
- [22] Kohler S and Sols F 2001 Phys. Rev. A 63 053605
- [23] Wright E M, Walls D F and Garrison J C 1996 Phys. Rev. Lett. 77 2158
- [24] Cornish S L et al 2000 Phys. Rev. Lett. 85 1795